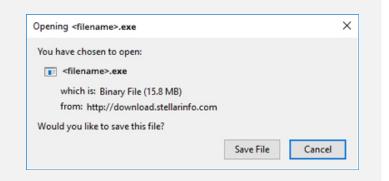


Stellar BitRaser for File Mac

Steps to Install

Step 1

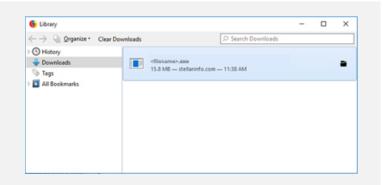
When Opening Dialog Box Appears Click Save File



Step 2

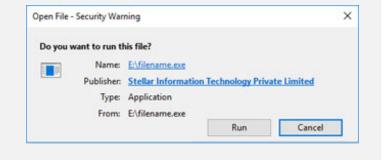
When Downloads Windows Appears

Double-Click the File



Step 3

When Security Warning Dialog Box Appears, Click Run



System Requirements:

Processor: Intel compatible (x86, x64)

Operating Systems: macOS X 10.13 onwards