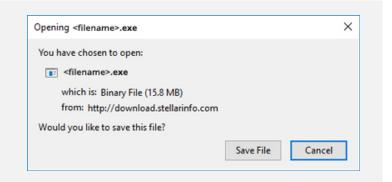


Stellar Converter for OST

Steps to Install

Step 1

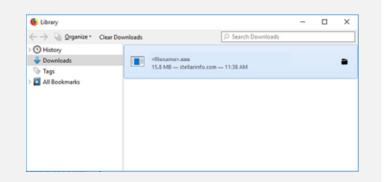
When Opening Dialog Box Appears Click Save File



Step 2

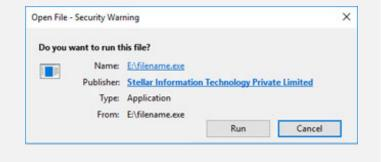
When Downloads Windows Appears

Double-Click the File



Step 3

When Security Warning Dialog Box Appears, Click Run



System Requirements:

Processor: Compatibile con Intel (x86, x64) Operating Systems: Windows 11, 10, 8.1, 8, 7